Investor Presentation

12 December 2016

HEARTLAND BANK——

Important notice

The information in this document and any information provided during any presentation of this document (collectively, Information) has been compiled solely to provide interested parties with further information about Heartland Bank Limited (Heartland). No part of it may be reproduced or provided to any person or used for any other purpose.

The Information does not constitute, or contain, an offer of securities or regulated products to any person. This document does not constitute a product disclosure statement or other disclosure document for the purposes of the Financial Markets Conduct Act 2013. No legal or other obligation will arise between an interested party and any of Heartland, its related companies, or any other person, in relation to the Information.

All of the data provided in this document is derived from publicly available information in relation to Heartland (including the annual report of Heartland for its financial year ended 30 June 2016), unless otherwise indicated.

The Information does not purport to contain all the information that an interested party may require. An interested party should conduct its own analysis of the Information and should not rely on it without independent verification.

To the maximum extent permitted by law, none of Heartland, any of its respective subsidiaries, related companies, shareholders, directors, officers, employees, partners, agents or advisers, or any other person, makes any representation or warranty, or provides any undertaking, in relation to any Information and they shall have no liability (including for negligence) for:

- any errors or omissions in the Information; or
- failure to correct or update the Information, or any other written or oral communications provided in relation to the Information; or
- any claim, loss or damage (whether foreseeable or not) arising from the use of any of the Information or otherwise arising in connection with the Information.

The Information may contain forward looking statements with respect to the financial condition, results of operations and business, and business strategy of Heartland. Heartland gives no assurance that the assumptions upon which Heartland based its forward looking statements on will be correct, or that its business and operations will not be affected in any substantial manner by other factors not currently foreseeable by Heartland or beyond its control. Accordingly, Heartland can make no assurance that the forward looking statements will be realised.

A number of financial measures may be used in this presentation. You should not consider any of these in isolation from, or as a substitute for, the information provide in the financial statements available at www.heartland.co.nz.

The Information is of a general nature and does not constitute financial product advice, investment advice or any recommendation. The Information does not constitute an offer to sell, or a solicitation of an offer to buy, any financial product and may not be relied upon in connection with the purchase or sale of any financial product. Nothing in the Information constitutes legal, financial, tax or other advice.

By receiving the Information, you agree to the above terms and conditions.

Introduction

Capital Raise

- Heartland Bank Limited ("Heartland") is experiencing strong growth in receivables and is undertaking a capital raise to support continued asset growth
- Heartland reaffirms previous market guidance for forecast FY17 NPAT of \$57m \$60m ¹

Placement

- Heartland is considering undertaking a placement of ordinary shares up to a value of NZ\$20m to institutions and select investors
- New shares issued will rank equally in all respects with Heartland's existing ordinary shares.

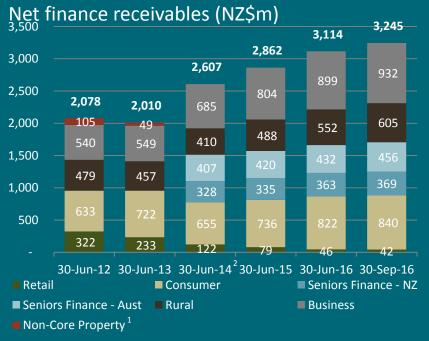
Share Purchase Plan

- Heartland plans to make a subsequent offer to retail shareholders following the 1H17 Results
 Announcement in February 2017
- Heartland plans to raise up to NZ\$10m from existing retail investors via a Share Purchase Plan ("SPP")

¹ Excludes any capital management initiative

Receivables growth

Heartland has achieved strong growth whilst maintaining credit quality

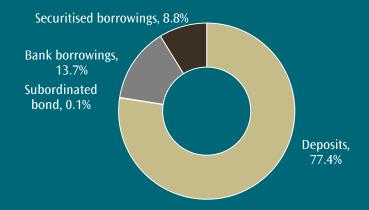


Growth in reverse mortgages

For quarter ended 30 September 2016, growth in Heartland Seniors Finance Australia accounted for approximately 55% of total reverse mortgage market growth in Australia ³

Borrowings composition

as at 30 September 2016



Bad debts / average gross receivables ¹



¹ Bad debts includes reduction in the fair value of investment property, 2013 bad debts excludes change in strategy provision of \$18m

¹Non-core property included in Business Division from 1 July 2013

² Note, during the year ended 30 June 2014, a business unit previously reported in the Consumer segment was moved to the Business segment

³ Based on APRA's Quarterly Authorised Deposit-taking Institution Property Exposures (September 2016). Reverse mortgage market for these purposes comprises ADIs with greater than \$1 bn of term loans and Heartland Seniors Finance Australia

^{*} Bad debts for the three months ended 30 September 2016 has been shown on an annualised basis

Capital

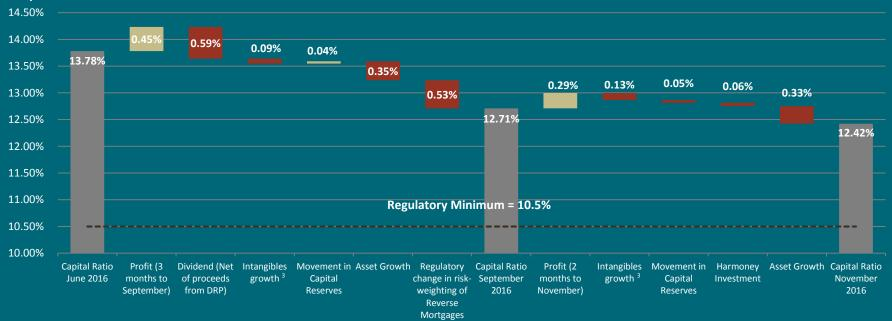
Equity raised will strengthen Heartland's capital ratio providing headroom to support future asset growth

Heartland is required to hold capital equal to 10.5% of risk-weighted assets ¹

Capital Raise

An equity raise of NZ\$30m will strengthen Heartland's 30 November 2016 capital ratio by ~0.9% ²

Capital ratio



¹ 10.5% regulatory minimum capital ratio includes counter-cyclical buffer of 2.5%

² Based on a NZ\$20m Placement and NZ\$10m SPP occurring on 30 November 2016

³ Growth in Intangibles primarily refers to expenditure in IT over the period

About Heartland

A New Zealand registered bank with operations in New Zealand and Australia

Listed Bank Listed on the NZX Main Board in February 2011 and obtained New Zealand

bank registration in December 2012

Strategy Pursue opportunities where it can provide innovative products in niche areas

within the household, business and rural sectors

Increase use of digital technologies to distribute products to target markets

\$3.7bn Assets Divers

as at 30 September 2016

Diversified portfolio of assets by business sector and geography

\$3.2bn Liabilities

as at 30 September 2016

38,000 individual depositors; over half have been with Heartland for 10+ years

Credit rating (Fitch)

as at 31 October 2016

BBB

(outlook stable)

Total assets

as at 30 September 2016

\$3.7bn

Growth in net finance receivables

for 12 months to 30 June 2016

8.8%

Strategy

To provide innovative 'best or only' banking products in niche markets that are under-serviced by the major banks

Target markets

Emerging

Provide a frictionless digital experience to the emerging millennial market, who value speed and ease

Growing

Provide a personal service to 65+, a growing demographic with specific financial needs

Neglected

Provide a fast and responsive online service to the neglected SME market

Strategic priorities

Distribution

Investing in new technologies and digital marketing channels to improve distribution, streamline processes, and deliver a better customer experience

Innovation

Continuing development of specialist products

Core Products

Extending reach in existing core markets and products (e.g. Seniors Finance)

Divisional overview

Heartland's business focuses on three key sectors: household (consumer and Seniors Finance), business and rural

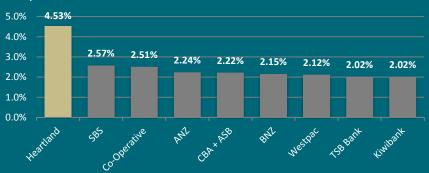
	Consumer	Seniors Finance	Business	<u>Rural</u>	
Market leading positions and specialist products	Specialist provider of intermediated motor vehicle finance	Leading provider of reverse mortgages in New Zealand Leading non-bank provider of	Single solution for plant/ equipment and working capital finance	Term loans to farmers in the sheep, beef, and dairy sectors whose debt needs are modest	
	Online personal loans	reverse mortgages in Australia	'Open for Business' online small business loans	Livestock finance	
	Peer-to-peer lending through Harmoney			Farm transition loans	
	патнопеу			Intermediated rural finance through alliance partners	
Gross receivables as at 30 September 2016 ¹	NZ\$844m	NZ\$375m / AU\$435m	NZ\$942m	NZ\$609m	
Average loan size as at 30 September 2016	NZ\$14k	NZ\$94k / AU\$107k	NZ\$107k	NZ\$209k	

¹ Excludes NZ\$42m of residential mortgages

Historic financial performance

Interest margin comparison to peers

for quarter ended 30 June 2016



Source: KPMG FIPS, June 2016

Total shareholder return vs NZX50

as at 30 November 2016



Note, "ICs" represents Imputation Credits ascribed to dividend payments

¹ Rebased share price assumes dividends are reinvested for comparison to Index Value
Source: IRESS, NZX50 incl. ICs based on S&P/NZX 50 Index Gross with Imputation

Key financials and operational metrics

	12 months to June 2012	12 months to June 2013	12 months to June 2014	12 months to June 2015	12 months to June 2016	CAGR
Net interest income	\$83.6m	\$95.5m	\$109.1m	\$134.4m	\$146.7m	15.1%
Net interest margin	4.0%	4.2%	4.2%	4.4%	4.5%	_
Cost-to-income ratio	69.1%	65.8%	53.0%	47.3%	44.4%	_
Net profit after tax (adjusted¹)	\$14.0m	\$24.4m	\$36.0m	\$48.2m	\$54.2m	40.3%
Total assets	\$2,348.1m	\$2,504.6m	\$3,016.9m	\$3,359.3m	\$3,547.2m	10.9%
Return on equity (adjusted ¹)	4.2%	6.5%	9.0%	10.4%	11.1%	27.5%
Earnings per share (adjusted¹)	4.0cps	6.0cps	9.0cps	10.0cps	11.0cps	28.8%

We note that the product mix has a bearing on margin. For example if we grow our reverse mortgage book this will result in higher ROE (lower risk weighting, less capital applied) but a more compressed margin. Conversely our higher margin consumer book has a lower ROE. We are comfortable with this balance

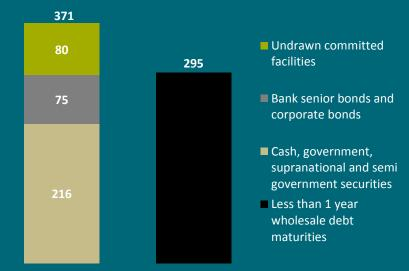
^{1 2012} adjusted for \$9.6m one-off tax benefits; 2013 added back change in strategy provisions (\$18.0m), management fee (\$6.1m), management expenses (\$0.2m)

Funding and liquidity

- Heartland maintains a sufficient portfolio of liquid assets to ensure it is able to repay liabilities when they fall due
- Heartland holds and manages its funding profile and liquid assets in a prudent and conservative manner
- Heartland's liquidity is well positioned relative to its peers
- Heartland's shorter asset maturity duration supports its liquidity position

Liquidity position (NZ\$m)

as at 30 September 2016



Liquidity Metrics as at 30 September 2016	Heartland Bank	NZ Banks ¹
Core Funding Ratio	88.3%	86.3%
One-week mismatch ratio	4.4	4.4
One-month mismatch ratio	8.3	5.2
Ratio of weighted average maturity of assets (months) to weighted average maturity of liabilities (months)	4.9	9.8 ²

¹ Funding and mismatch ratios as per RBNZ statistics for all NZ registered banks

² Based on disclosure statements for the 5 major banks plus the NZ-owned banks as at 30 June 2016

Other

Digital Platforms

The digital platforms we have launched to date are set out below:

- Application for depositors: https://www.heartland.co.nz/investments
- Heartland Seniors Finance lead generation portal accessed via Seniors Finance website: <u>https://www.seniorsfinance.co.nz/</u>
- Open for Livestock: <u>https://openforlivestock.co.nz/</u>
- Open for Business: https://openforbusiness.heartland.co.nz/
- Open for Ag Equipment (only accessible by dealers with logins): https://ofb.heartland.co.nz/ofadapplication/Account/Login?ReturnUrl=%2Fofadapplication%2F
- Open for Personal Loans: <u>https://www.ifinanceloans.co.nz/</u>

Contact Information

Jeff Greenslade, Chief Executive Officer (09) 927 9149

Chris Flood, Deputy Chief Executive Officer (09) 927 9139

Laura Byrne, Chief Operating Officer (09) 927 9029

Simon Owen, Chief Financial Officer (09) 927 9195